

# FRIZ

**120V PENDANTS** 

location:

# **SPECIFICATIONS:**

#### **DESCRIPTION**

The Friz is an open-bottom cylinder of handcrafted European glass with a look that will stand the test of time.

#### **LAMPING**

**Standard:** 75W A19 120V incandescent, lamp not included. Dimmable with standard incandescent dimmer (not included).

**LED:** 9W Replaceable source, 120V, dimmable, 90+ CRI, 3000°K CCT, 800 lumens, 30,000 hours. Lamp included. (Additional Color Temperatures available, including 3500°K and 4000°K)

#### **DIFFUSER**

Shade shall be handcrafted glass of White Linen or Opal Glossy decors. 5" Dia. x 16" H

#### **SUSPENSION**

**Cord-hung:** 10' SVT-type cord, complete with 5" decorative sleeve at the socketholder. Jacket coordinates with metal finish. Plated stamped steel construction.

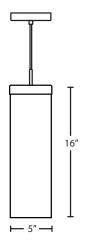
**Stem-mount:** 4 connectable stem sections (3", 6", 12" and 18" lengths) plus telescoping piece for up to 3" adjustment, 10' max. 5" Dia. canopy (with swivel) and stem sections are plated steel. Black, Bronze or Satin Nickel.

#### **MOUNTING**

Installs directly to a 4" octagonal ceiling box. Suitable for sloped ceilings.

#### **LABELS**

UL or ETL Listed. Suitable for Damp Locations (interior use only).





FRIZOG (OPAL GLOSSY) & FRIZLN (WHITE LINEN)

| Project Information: |  |  |
|----------------------|--|--|
|                      |  |  |
|                      |  |  |
|                      |  |  |
|                      |  |  |
|                      |  |  |

For ordering information, see next page

All dimensions provided are nominal.
Allowance must be made for dimensional tolerance in handcrafted glasses.

**REV 5/22** 

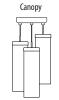


#### **ORDERING:**

| CONNECTION -                 | SHADE OPTIONS      | - LAMP OPTIONS                              | - METAL FINISH | - OPTIONS         |
|------------------------------|--------------------|---|----------------|-------------------|
| Cord Fixture                 | FRIZLN White Linen | (blank) 75W A19 Incan                       | BK Black       | <b>L</b> 15' cord |
| 1JC 1 Lt. Dome               | FRIZOG Opal Glossy | LED* 9W LED 120V,                           | BR Bronze      | LW Low            |
| <b>1JT</b> 1 Lt. Flat        |                    | dimmable                                    | SN Satin       | wattage           |
| Stem Fixture  1TT 1 Lt. Flat |                    | *CCT options available<br>(contact factory) | Nickel         | labeling          |

#### Multi light

J For Multi light



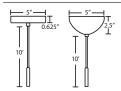
see catalog page. 11

# Ex. 1JC-FRIZLN-SN

Friz Pendant w/ White Linen Glass. Satin Nickel Finish

# **PENDANT OPTIONS:**

#### / 1JC / J CORD-HUNG PENDANT



- Flat (1JT) or Dome (1JC) Canopy styles. Dome style allows adjustment without cutting cord.
- "J" option is pendant less canopy for multiport canopy (options to the right)
- Suitable for sloped ceilings
- Cord: 10' SVT, 5" sleeve at socketholder
- Also available in 15
- · Black, Bronze or Satin Nickel
- · Cord Sleeves are available in 18" lengths

#### **1TT** STEM PENDANT



- Swivel at canopy, suitable for sloped ceilings
- Includes telescoping section plus 4 connectable stem sections, (1x 3", 1x 6", 1x 12", 1x 18"), 10' max
- · Black, Bronze or Satin Nickel
- · Additional Stem Sections can be ordered under Accessories

#### **ACCESSORIES:**

#### **ADDITIONAL STEM SECTIONS:**

Additional connecting stems are available to increase overall length of a Stem Pendant, up to 10' max. Telescoping adjustable section allows up to 3" movement.

T20A-SN, BK or BR Adi. Section T203-SN, BK or BR 3" Section T206-SN, BK or BR 6" Section T212-SN, BK or BR 12" Section T218-SN, BK or BR 18" Section

#### LONGER CORD LENGTHS:

Longer cord length of 15' available. Add an " $\boldsymbol{L}$ " to the end of the item number, i.e. 1JC-169707-SN-L.

#### **LOW WATTAGE LABELING:**

Incandescent fixture supplied with 16 watt relamp label.

Add an "LW" to the end of the item number, i.e. 1JC-169707-SN-LW.

# **CORD SLEEVES:**

If concealing the cord is desired on a Cord-hung Pendant, order our 0.25" dia. metal sleeves. Each sleeve is 18" long and may be field cut.

T118-BK Black T118-BR Bronze T118-SN Satin Nickel

## STEMHOOKS:

Suspension hooks allow cord drops to be placed wherever desired. Suitable for sloped ceilings or for greater multilight spacing

T103BK Black T103BR **Bronze** Satin Nickel T103SN

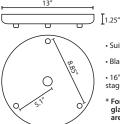
#### MULTIPORT CANOPY OPTIONS FOR CORD PENDANTS

#### T33X 3 LIGHT ROUND CANOPY

# 1.25"

- Suitable for sloped ceilings
- · Black, Bronze or Satin Nickel
- 10" Dia. shades MAX, with staggered heights
- \* For larger diameter glasses, Stemhooks are required for spacing

### T33XL 3 LIGHT LARGE ROUND CANOPY



- Suitable for sloped ceilings
- · Black, Bronze or Satin Nickel
- · 16" Dia. shades MAX, with staggered heights
- For larger diameter glasses, Stemhooks are required for spacing

#### T36X 6 LIGHT ROUND CANOPY

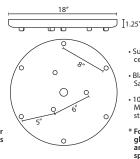
# 1.25" ceilings

 $\bigcirc$ 

- Suitable for sloped
- Black, Bronze or Satin Nickel 10" Dia. shades MAX, with
- \* For larger diameter glasses, Stemhooks are required for

staggered heights

#### T39X 9 LIGHT ROUND CANOPY



- Suitable for sloped ceilings
  - Black, Bronze or Satin Nickel
- 10" Dia. shades MAX, with staggered heights
- \* For larger diameter glasses, Stemhooks are required for spacing

#### T33V 3 LIGHT BAR CANOPY



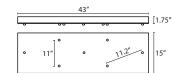
- · Suitable for sloped ceilings
- · Black, Bronze or Satin Nickel
- 20" Dia. shades MAX, with staggered heights
- \* For larger diameter glasses, Stemhooks are required for spacing

#### T34V 4 LIGHT BAR CANOPY



- · Suitable for sloped ceilings
- · Black, Bronze or Satin Nickel
- 20" Dia. shades MAX, with staggered heights
- \* For larger diameter glasses, Stemhooks are required for spacing

#### T37V 7 LIGHT BAR CANOPY



- · Suitable for sloped ceilings
- Black, Bronze or Satin Nickel
- 20" Dia, shades MAX, with staggered heights
- \* For larger diameter glasses, Stemhooks are required for spacing

#### **HOW TO ORDER A MULTILIGHT FIXTURE**

Order your canopy with the selected 120V multi light pendants (indicated by "B" or "J" prefix) for the complete fixture:

**Example: 1x T33X-SN** (3 Light Round Canopy)

1x J-FRIZOG-SN (Friz Pendant in Opal Glossy)

1x J-FRIZOG-SN (Friz Pendant in Opal Glossy)

1x J-FRIZOG-SN (Friz Pendant in Opal Glossy)